

FOUR-POLE CONTACTOR, IEC OPERATING CURRENT ITH (AC1) = 1600A, AC COIL, 220...240VAC



Product designation			Power contactor
Product type designation			B1600
Contact characteristics		Nle	4
Number of poles		Nr. V	4
Rated insulation voltage Ui IEC/EN			690
Rated impulse withstand voltage Uimp		kV	8
Operational frequency	•.		0.5
	min	Hz	25
150 O	max	Hz	400
IEC Conventional free air thermal current Ith		Α	1600
Operational current le	10.4 (14000)	•	4000
	AC-1 (≤40°C)	Α	1600
	AC-1 (≤55°C)	Α	1360
	AC-1 (≤70°C)	Α	1120
Rated operational power AC-1 (T≤40°C)			
	230V	kW	550
	400V	kW	950
	500V	kW	1200
	690V	kW	1650
Short-time allowable current for 10s (IEC/EN60947-1)		Α	8300
Protection fuse			
	gG (IEC)	Α	1600
Making capacity (RMS value)		Α	6300
Breaking capacity at voltage			
	440V	Α	6300
	500V	Α	5600
	690V	Α	5000
Resistance per pole (average value)		mΩ	7
Power dissipation per pole (average value)			
	Ith	W	180
Tightening torque for terminals			_
	min	Nm	35
	max	Nm	35
	min	lbin	25.8
	max	lbin	25.8
Max number of wires simultaneously connectable		Nr.	2
Power terminal protection according to IEC/EN 60529			IP00
Mechanical features			
Operating position			
	normal		Vertical plan
	allowable		±30°
Fixing			Screw
Weight		g	5840
Auxiliary contact characteristics			
Thermal current Ith		Α	16



FOUR-POLE CONTACTOR, IEC OPERATING CURRENT ITH (AC1) = 1600A, AC COIL, 220...240VAC

IEC/EN 60947-5-1 des				A600 - P600
Operating current AC1	5			
		230V	Α	3
		400V	Α	1.9
	_	500V	Α	1.4
Operating current DC1	2	440)/		
0		110V	Α	5.7
Operating current DC1	3	0.41/	Δ.	
		24V	A	5.7
		48V 60V	A	2.9 2.3
		125V	A A	2.3 0.6
		220V	A	0.0
		600V	A	1.2
Operations		0001	Α	1.2
Mechanical life			cycles	5000000
Electrical life			cycles	700000
Safety related data			2,0.00	
-	Od according to EN/ISO 13489-1			
	•	rated load	cycles	700000
		mechanical load	cycles	5000000
Mirror contats accordir	ng to IEC/EN 609474-4-1			yes
EMC compatibility				yes
AC coil operating				
Rated AC voltage at 50	0/60Hz, 60Hz			
		min	V	220
		max	V	240
AC operating voltage				
	of 50/60Hz coil powered at 50Hz			
	pick-up			
		min	%Us	80
		max	%Us	110
	drop-out			
		min	%Us	20
		max	%Us	60
	of 50/60Hz coil powered at 60Hz			
	pick-up		0/17	0.0
		min	%Us	80
	drap out	max	%Us	110
	drop-out	min	%Us	20
		max	%Us	60
	of 60Hz coil powered at 60Hz	IIIdX	/003	
	pick-up			
	ριοίτ αρ	min	%Us	80
		max	%Us	110
	drop-out	max	,000	, . .
	OF 341	min	%Us	20
		max	%Us	60
AC average coil consu	ımption at 20°C			
5	of 50/60Hz coil powered at 50Hz			
		in-rush	VA	800
		111-14511	٧/٦	000
		holding	VA	45

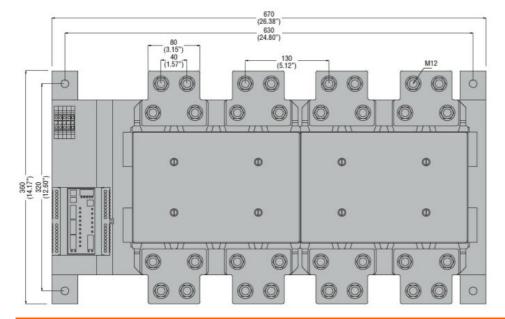


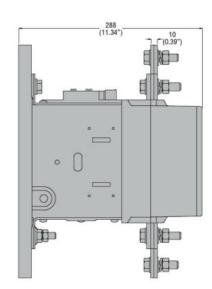
FOUR-POLE CONTACTOR, IEC OPERATING CURRENT ITH (AC1) = 1600A, AC COIL, 220...240VAC

holding VA 45 Dissipation at holding ≤20°C 50Hz W 40
· · · · · · · · · · · · · · · · · · ·
DC coil operating
DC rated control voltage
min V 220
DC analytics valte se
DC operating voltage
pick-up min %Us 80
Max cycles frequency
Mechanical operation cycles/h 1200
Operating times
Average time for Us control
in AC
Closing NO
min ms 300
max ms 450
Opening NO
min ms 70
max ms 130
in DC
Closing NO
min ms 300
max ms 450
Opening NO
min ms 70
max ms 130
UL technical data
Contact rating of auxiliary contacts according to UL Ambient conditions A600 - P600
Ambient conditions Temporature
Temperature Operating temperature
Operating temperature min °C -50
max °C 60
Storage temperature
min °C -60
max °C 80
Max altitude m 3000
Resistance & Protection
Pollution degree 3
Dimensions

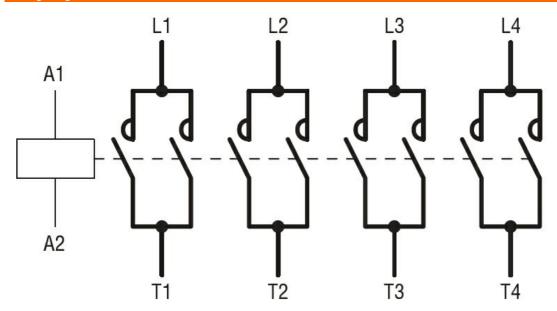
ENERGY AND AUTOMATION

FOUR-POLE CONTACTOR, IEC OPERATING CURRENT ITH (AC1) = 1600A, AC COIL, 220...240VAC





Wiring diagrams



Certifications and compliance

Compliance

CSA C22.2 n° 60947-1

CSA C22.2 n° 60947-4-1

IEC/EN 60947-1

IEC/EN 60947-4-1

UL 60947-1

UL 60947-4-1

Certificates

ETIM classification

ETIM 8.0

EC000066 -Power contactor, AC switching