ENERGY AND AUTOMATION

TIME RELAY ON DELAY. MULTISCALE AND SINGLE VOLTAGE, PLUG-IN AND FLUSH-MOUNT VERSION 48X48MM, 24VAC/DC



			WALLEY W.
Product designation			Time relay
Product type designation			L48TPB
General characteristics			E TOTT B
Control and action and			On delay time
			relay, multiscale
Description			and multivoltage,
			plug-in version
Function			On delay
Supply circuit			
Rated auxiliary supply voltage Us			24VAC/DC
Rated frequency		Hz	50/60
Operating voltage range			0.851.1 Us
Maximum power consumption / dissipation		W	6VA
Immunity time for microbreakings		ms	≤40
Timing circuit			
Time setting range			0.05s10min
Setting accuracy		%	±5
Repeat accuracy		%	±0.5
Influence of voltage variation		%	±0.5
Resetting time			
	During timing	ms	≥100
	Elapsed time	ms	≥65
Relay outputs			
·			
Number of relays		Nr.	2
Number of relays		Nr.	
·		Nr.	2 delayed C/O or 1 instananeous
Number of relays Contact arrangement		Nr.	2 delayed C/O or 1 instananeous C/O + 1 delayed
Contact arrangement			2 delayed C/O or 1 instananeous C/O + 1 delayed C/O
Contact arrangement Maximum switching voltage		Nr.	2 delayed C/O or 1 instananeous C/O + 1 delayed C/O 250
Contact arrangement			2 delayed C/O or 1 instananeous C/O + 1 delayed C/O
Contact arrangement Maximum switching voltage IEC Conventional free air thermal current Ith UL/CSA and IEC/EN 60947-5-1 designation		VAC	2 delayed C/O or 1 instananeous C/O + 1 delayed C/O 250
Contact arrangement Maximum switching voltage IEC Conventional free air thermal current Ith		VAC	2 delayed C/O or 1 instananeous C/O + 1 delayed C/O 250
Contact arrangement Maximum switching voltage IEC Conventional free air thermal current Ith UL/CSA and IEC/EN 60947-5-1 designation Insulation (input-output) Rated insulation voltage Ui		VAC A	2 delayed C/O or 1 instananeous C/O + 1 delayed C/O 250 5 B300
Contact arrangement Maximum switching voltage IEC Conventional free air thermal current Ith UL/CSA and IEC/EN 60947-5-1 designation Insulation (input-output) Rated insulation voltage Ui Power frequency withstand voltage		VAC A	2 delayed C/O or 1 instananeous C/O + 1 delayed C/O 250 5 B300
Contact arrangement Maximum switching voltage IEC Conventional free air thermal current Ith UL/CSA and IEC/EN 60947-5-1 designation Insulation (input-output) Rated insulation voltage Ui Power frequency withstand voltage Operations		VAC A V kV	2 delayed C/O or 1 instananeous C/O + 1 delayed C/O 250 5 B300
Contact arrangement Maximum switching voltage IEC Conventional free air thermal current Ith UL/CSA and IEC/EN 60947-5-1 designation Insulation (input-output) Rated insulation voltage Ui Power frequency withstand voltage Operations Mechanical life		VAC A	2 delayed C/O or 1 instananeous C/O + 1 delayed C/O 250 5 B300 250 2
Contact arrangement Maximum switching voltage IEC Conventional free air thermal current Ith UL/CSA and IEC/EN 60947-5-1 designation Insulation (input-output) Rated insulation voltage Ui Power frequency withstand voltage Operations Mechanical life Electrical life (with rated load)		VAC A V kV	2 delayed C/O or 1 instananeous C/O + 1 delayed C/O 250 5 B300
Contact arrangement Maximum switching voltage IEC Conventional free air thermal current Ith UL/CSA and IEC/EN 60947-5-1 designation Insulation (input-output) Rated insulation voltage Ui Power frequency withstand voltage Operations Mechanical life Electrical life (with rated load) Ambient conditions		VAC A V kV	2 delayed C/O or 1 instananeous C/O + 1 delayed C/O 250 5 B300 250 2
Contact arrangement Maximum switching voltage IEC Conventional free air thermal current Ith UL/CSA and IEC/EN 60947-5-1 designation Insulation (input-output) Rated insulation voltage Ui Power frequency withstand voltage Operations Mechanical life Electrical life (with rated load) Ambient conditions Temperature		VAC A V kV	2 delayed C/O or 1 instananeous C/O + 1 delayed C/O 250 5 B300 250 2
Contact arrangement Maximum switching voltage IEC Conventional free air thermal current Ith UL/CSA and IEC/EN 60947-5-1 designation Insulation (input-output) Rated insulation voltage Ui Power frequency withstand voltage Operations Mechanical life Electrical life (with rated load) Ambient conditions		VAC A V kV cycles	2 delayed C/O or 1 instananeous C/O + 1 delayed C/O 250 5 B300 250 2 30000000 100000
Contact arrangement Maximum switching voltage IEC Conventional free air thermal current Ith UL/CSA and IEC/EN 60947-5-1 designation Insulation (input-output) Rated insulation voltage Ui Power frequency withstand voltage Operations Mechanical life Electrical life (with rated load) Ambient conditions Temperature	min	VAC A V kV cycles cycles	2 delayed C/O or 1 instananeous C/O + 1 delayed C/O 250 5 B300 250 2 30000000 100000
Contact arrangement Maximum switching voltage IEC Conventional free air thermal current Ith UL/CSA and IEC/EN 60947-5-1 designation Insulation (input-output) Rated insulation voltage Ui Power frequency withstand voltage Operations Mechanical life Electrical life (with rated load) Ambient conditions Temperature Operating temperature	min	VAC A V kV cycles	2 delayed C/O or 1 instananeous C/O + 1 delayed C/O 250 5 B300 250 2 30000000 100000
Contact arrangement Maximum switching voltage IEC Conventional free air thermal current Ith UL/CSA and IEC/EN 60947-5-1 designation Insulation (input-output) Rated insulation voltage Ui Power frequency withstand voltage Operations Mechanical life Electrical life (with rated load) Ambient conditions Temperature	max	VAC A V kV cycles cycles °C °C	2 delayed C/O or 1 instananeous C/O + 1 delayed C/O 250 5 B300 250 2 30000000 100000
Contact arrangement Maximum switching voltage IEC Conventional free air thermal current Ith UL/CSA and IEC/EN 60947-5-1 designation Insulation (input-output) Rated insulation voltage Ui Power frequency withstand voltage Operations Mechanical life Electrical life (with rated load) Ambient conditions Temperature Operating temperature	max min	VAC A V kV cycles cycles °C °C °C	2 delayed C/O or 1 instananeous C/O + 1 delayed C/O 250 5 B300 250 2 30000000 100000
Contact arrangement Maximum switching voltage IEC Conventional free air thermal current Ith UL/CSA and IEC/EN 60947-5-1 designation Insulation (input-output) Rated insulation voltage Ui Power frequency withstand voltage Operations Mechanical life Electrical life (with rated load) Ambient conditions Temperature Operating temperature Storage temperature	max	VAC A V kV cycles cycles °C °C	2 delayed C/O or 1 instananeous C/O + 1 delayed C/O 250 5 B300 250 2 30000000 100000
Contact arrangement Maximum switching voltage IEC Conventional free air thermal current Ith UL/CSA and IEC/EN 60947-5-1 designation Insulation (input-output) Rated insulation voltage Ui Power frequency withstand voltage Operations Mechanical life Electrical life (with rated load) Ambient conditions Temperature Operating temperature	max min	VAC A V kV cycles cycles °C °C °C	2 delayed C/O or 1 instananeous C/O + 1 delayed C/O 250 5 B300 250 2 30000000 100000

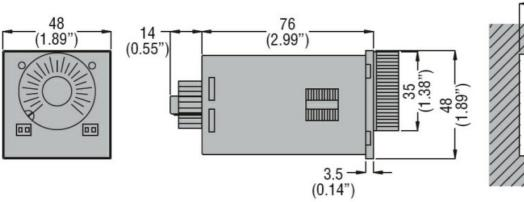


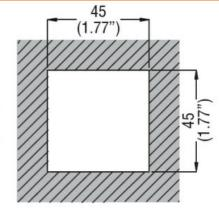
ENERGY AND AUTOMATION

TIME RELAY ON DELAY. MULTISCALE AND SINGLE VOLTAGE, PLUG-IN AND FLUSH-MOUNT VERSION 48X48MM, 24VAC/DC

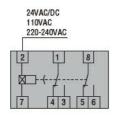
Material		Self-extinguishing polyamide
Mounting		Plug-in housing with 8-pin socket
Degree of protection		IP40 on front, IP20 terminals
Dimensions (W x H x D)	mm	48 x 48 x 90
Weight	g	124


Dimensions





Wiring diagrams





Certifications and compliance

Compliance

CSA C22.2 n°14 IEC/EN 61812-1

UL508

Certificates

cURus

EAC

ETIM classification

ETIM 8.0

31L48TPBM24

EC001439 -Timer relay