

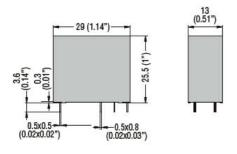


Product designation			MINIATURE RELAYS
Product type designation			HR402C
Contact characteristics			
Contact configuration			2 C/O
Rated insulation voltage Ui IEC/EN		V	250
Rated impulse withstand voltage Uimp		kV	5
EC Conventional free air thermal current Ith		Α	10
Maximum instantaneous current		Α	26
Rated current (In)		Α	10
Relay control voltage		V	12VDC
Max contrallable power in			
	AC-1	W	2500
	AC-15	VA	150
Rated operating power AC-1			
		VA	2500
Rated operating power AC-15			
	230 VAC	VA	400
Single-phase motor control			
	230VAC	kW	0.3
Rated operating current DC-1			
	30V	Α	8
	110V	Α	0.3
	220V	Α	0.12
Minimum switching load		V / mA	5 / 100
Contact impedance		mΩ	100
Contact material			AgSnO2
Operating times			
Closing		ms	<15
Opening		ms	<5
Operations			
Mechanical life		cycles	10000000
Electrical life AC1		cycles	100000
Coil characteristics			
Average coil consumption DC at 20°C		W	0.5
Operating range			
	Closing	% Un	75110
	Opening	% Un	1030
Maximum cycle frequency		cycles/h	3600
Mechanical features			
Max socket terminal tightening torque		Nm	0.6
Socket screw tightening tool (cross / flat blade)			PH1 / 4.5mm
Conductor section			
AWG/Kcmil			
	min		20

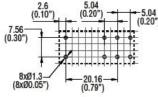


## MINIATURE RELAY, 12VDC, 10A, 2C/O CONTACT. FITTING ON SOCKET HR5XS2...

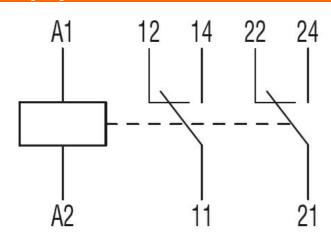
		max		14
	IEC			
		min	mm²	0.5
		max	mm²	2.5
Operating position				
		normal		Any
Fixing				On 35mm DIN rail and with
A male is not as a distance				screw
Ambient conditions				
Temperature	On anoting to many another			
	Operating temperature		00	40
		min	°C	-40
		max	°C	+85
	Storage temperature			
		min	°C	-40
		max	°C	+85
Other features				
Indication				No
Mechanical contact position indicator			No	
Mechanical test actuator			No	
Dimensions				



PCB layout



## Wiring diagrams



## Certifications and compliance





MINIATURE RELAY, 12VDC, 10A, 2C/O CONTACT. FITTING ON SOCKET HR5XS2...

Compliance

IEC/EN 61810

Certificates

cURus

ETIM classification

ETIM 8.0

EC001437 – Switching relay