ENERGY AND AUTOMATION

SM1R0400 electric MOTOR PROTECTION CIRCUIT BREAKER TYPE E, IEC BREAKING CAPACITY ICU 100KA AT 400V, 2.5...4A



Product designation			Motor protection circuit breaker
Product type designation			SM1R
Electrical features			
Number of poles		Nr.	3
Magnetic protection			yes
Thermal protection			yes
Phase failure detection			yes
Rated insulation voltage Ui IEC/EN		V	690
Rated impulse withstand voltage Uimp		kV	6
Rated frequency		Hz	50/60
Thermal trip adjustment range			2.54
Rated current (In)		А	4
Magnetic tripping			13 x In
Power dissipation per pole			
	min	W	0.90
	max	W	2.29
Operational short-circuit current breaking capacity (Ics) at AC			
	230V	kA	100
	400V	kA	100
	440V	kA	100
	500V	kA	100
	690V	kA	10
Maximum short-circuit current breaking capacity (Icu) at AC			
	230V	kA	100
	400V	kA	100
	440V	kA	100
	500V	kA	100
	690V	kA	10
Tripping class			10A
IEC Utilization category			А
Operations			
Mechanical life		cycles	100000
Electrical life		cycles	100000
Mechanical features			
Tightening torque for terminals			
	min	Nm	2.5
	max	Nm	3
	min	lbin	22
	max	lbin	26.5
Max number of wires simultaneously connectable		Nr.	2
Conductor section			
AWG/Kcmil			
	min		16
	max		8

SM1R0400

OVE ENERGY AND AUTOMATION

electric MOTOR PROTECTION CIRCUIT BREAKER TYPE E, IEC BREAKING CAPACITY ICU 100KA AT

SM1R0400

400V, 2.5...4A

	Flexible w/o lug conductor section		
	min	mm²	1
	max	mm²	10
	Flexible c/w lug conductor section		
	min	mm²	1
	max	mm²	10
	Flexible with insulated spade lug conductor section		
	min	mm²	1
	max	mm²	10
Screwdriver			PH2
Power terminal protect	tion according to IEC/EN 60529		IP20 on front
Cable stripping lenght			
	main circuit	mm	12
Ambient conditions			
Temperature			
remperatore	Operating temperature		
	min	°C	-20
	max		+60
	Storage temperature		TUU
	Storage temperature min	°C	-50
		• •	-50 +80
	max	U	+00
	Compensation temperature	° ^	00
	min		-20
Mary altitude	max		+50
Max altitude		m	3000
Operating position			
	normal		Vertical plan
	allowable		Any
Fixing			Screw / DIN rail
			35mm
Weight		g	390
UL technical data			
Motor Disconnect			
	at 480V		30
	at 600V		30
<u> </u>	protection		Fuse or CB
Group Motor Installatio			
	at 480V		30
	at 600V		30
	protection		Fuse or CB
Tap Conductor Protect			
	at 480Y/277V		30
	at 600Y/347V		30
UL508 / UL 60947-4-1	Manual Self Protected Combination Motor Controller (Type E) Short		rrent
	at 240V		65
	at 480Y/277V		65
	at 600Y/347V	kA	30
Maximum UL/CSA hor	sepower ratings single-phase		
	110V-120V	HP	1/8
	220V-240V	HP	1/3
Maximum UL/CSA hor	sepower ratings three-phase, 3-pole		
	200V-208V	HP	3/4
	220V-240V	HP	3/4
	110V-120V 220V-240V sepower ratings three-phase, 3-pole 200V-208V	HP HP	1/3 3/4

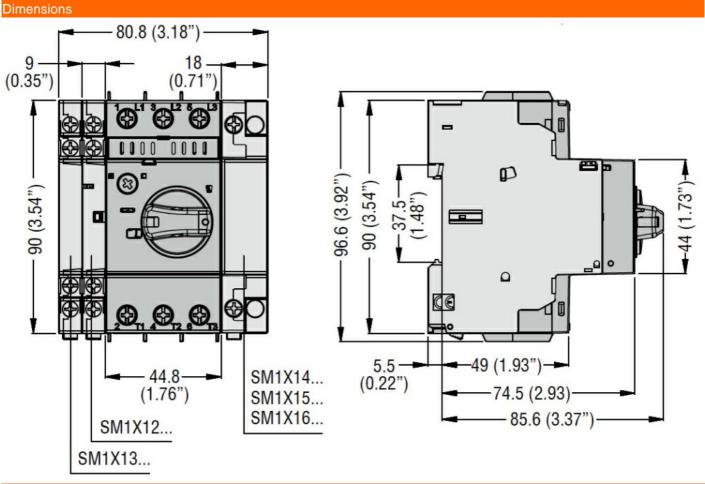
SM1R0400

SM1R0400



MOTOR PROTECTION CIRCUIT BREAKER TYPE E, IEC BREAKING CAPACITY ICU 100KA AT 400V, 2.5...4A

440V-480V HP 2 550V-600V HP 3



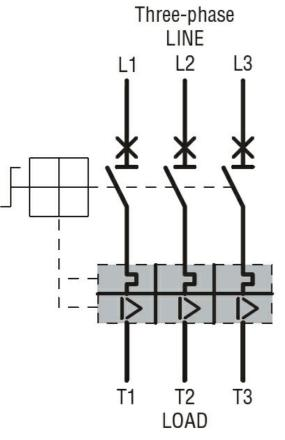
Wiring diagrams

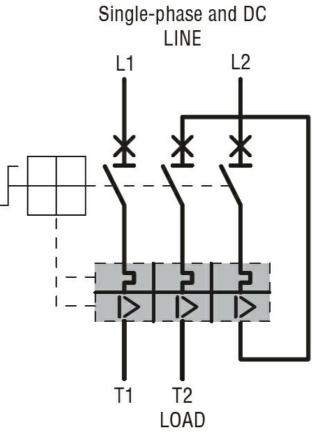
SM1R0400



electric MOTOR PROTECTION CIRCUIT BREAKER TYPE E, IEC BREAKING CAPACITY ICU 100KA AT

400V, 2.5...4A





Certifications and co	ompliance	
Certifications		
	CSA C22.2 n° 14	
	IEC/EN 60947-1	
	IEC/EN 60947-2	
	IEC/EN 60947-4-1	
	UL508	
Compliance		
	cULus	
	EAC	
ETIM classification		
ETIM 8.0		EC000074 - Motor protection circuit-breaker