

ENERGY AND AUTOMATION



Product designation			Remote alarm panel with LED and buzzer, for up to 2 fire pump controllers
Product type designation			FFLRA200
Auxiliary supply			
Rated auxil. supply voltage			100240VAC
Operating auxil. supply voltage range			90264VAC
Operating frequency range		Hz	4566Hz
Battery circuit			
	Battery rated voltage	VDC	12
	Charging voltage	VDC	13.5
	Battery type		"12V 1.2A Pb GEL or AGM (battery not supplied with FFLRA200)"
	Battery dimensions	mm	98 x 48 x 54.5
RA communication input			
	Input type		From specific RA output present on Lovato FFLEP/DP controllers
	Input voltage	VDC	12
	Input current	mA	≤11
	Cable type		Twisted-pair, min. cross section 0.5mm2
	Max cable length	m	1000
Digital inputs			
Number of digital input		Nr.	
Digital input type			Negative
Digital input current		mA	≤5
High digital input signal		V	≥3.4
Low digital input signal		V	≤2.2
Digital input signal delay		ms	≥50
Relay outputs			
Number of relay output		Nr.	2
Mechanical endurance			107
Electrical endurance			10⁵
Insulations			
Supply	Rated insulation voltage Type of insulation Power frequency withstand voltage	VAC kV	250 Double 3.8
The characteristics described in this document are subject	to undates or modifications at any time. The description	s technical s	and

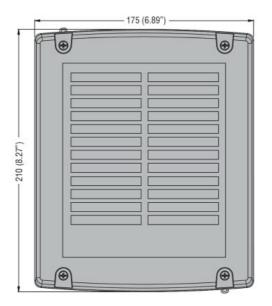
ENERGY AND AUTOMATION


PANNEAU GESTION À DISTANCE ALARMES POUR MAX 2 CONTRÔLEURS ANTI-INCENDIE

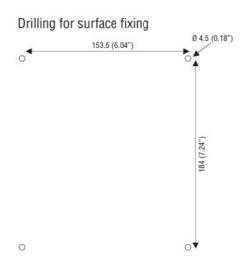
Connections			
Type of terminal			Removable
			screw-type
Conductor cross section			
AWG/Kcmil			
		AWG	24
	Max	AWG	12
IEC			
	min	mm²	0.2
	Max	mm²	2.5
Tightening torque for terminals			
	max	Nm	0.56
	max	lbin	5
Ambient conditions			
Temperature			
Operating temperature			
	min	°C	-25
	max	°C	+50
Storage temperature			
	min	°C	-30
	max	°C	+80
Relative humidity		%	<80% (IEC/EN
<u> </u>		70	60068-2-78)
Housing			
Execution			Wall mounting
Material			ABS
Degree of protection			IP40
Dimensions (W x H x D)		mm	175 x 210 x 98.
Weight		α	1100g (without
wongin		g	battery)
Dimensions			

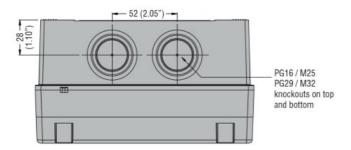
ENERGY AND AUTOMATION

PANNEAU GESTION À DISTANCE ALARMES POUR MAX 2 CONTRÔLEURS ANTI-INCENDIE

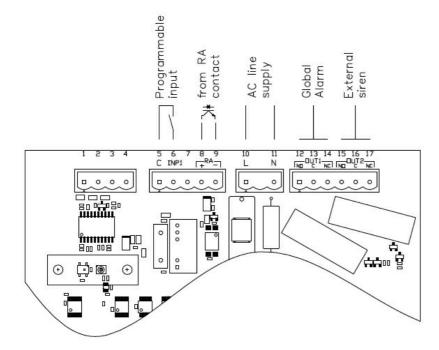








Wiring diagrams



Certifications and compliance

Compliance

IEC/EN 61000-6-2

IEC/EN 61000-6-3

IEC/EN 61010-1

3/4



FFLRA200 PANNEAU GESTION À DISTANCE ALARMES POUR MAX 2 CONTRÔLEURS ANTI-INCENDIE

-INCENDIE

ENERGY AND AUTOMATION

IEC/EN 61010-2-030 UNI EN 12845

Certificates

/

ETIM classification

ETIM 8.0

EC002685 -Central fire alarm control panel