



			100000
Product designation			Variable speed
•			drives
Product type designation			VLB3
General characteristics			
Rated power supply voltage			400480VAC
			50/60Hz
Rated output voltage		VAC	Three-phase 0 480VAC 0-599Hz
Rated output current		Α	2.4
Rated output power		kW	0.75
Rated output power		HP	1 (heavy load)
EMC filter			Built-in EMC suppressor cat. C1/C2
Communication port			RS485, Modbus- RTU
Technical features			
Input type			Three-phase
Rated mains voltage		VAC	400480
Operating mains voltage range		VAC	340528
Rated mains frequency		Hz	50/60
Operating mains frequency range		Hz	4565
Rated mains current without mains choke			3.3
Rated mains current with mains choke			2.6
Output type			Three-phase
Output voltage range		VAC	0480
Output frequency range		Hz	0599
Current overload		%/s	150% for 60s; 200% for 3s
Apparent output power			1.6 (heavy load)
Power loss			4kHz: 32W
- Uwei ioss			(heavy load)
Brake chopper			Yes
Switching frequency			216kHz
Max motor cable length			
Shielded			
	Without EMC category	m	50m / 100m (40°C max, switching frequency 4kHz max)
	Category C1	m	3
	Category C2	m	20
	Category C3	m	20
Unshielded	23292.7 00		



100m / 150m (40°C max,



FREQUENZUMRICHTER 3 PHASEN0,75KW BEI 400V MIT FILTER UND RS485

	Without EMC category	m	switching frequency 4kHz max)
Functions			
Motor control modes			V/f linear, quadratic torque, sensorless vector control, ECO mode, servo control with encoder feedback, multipoint V/f curve, V/f closed loop control with encoder feedback, torque setpoint, sensorless
Speed reference signals			External potentiometer 010kΩ Voltage signals: 0 10VDC or -10 +10VDC Current signals: 0/4 20mA Buttons on front keyboard Door-mount installation kit 15 preset speeds via digital inputs Motor potentiom
3-wire control			Yes
S-shape curves			Yes
Slip compensation			Yes
Flying restart			Yes
Access to DC bus			Yes
DC braking			Yes
DC injection at start			Yes
PID control			Yes, with sleep and rinse function
Sequencer (programmable frequency/time cycles)			Yes
Preset speeds			Yes
Motorpotentiometer			Yes
Different parameter configuration sets			Yes
Parameters changeover function			Yes
Favorite parameters menu			Yes
Autotuning			No
Safe torque Off (STO) safety function			Optional
PTC probe input			Yes
1 To proportiput			. 55



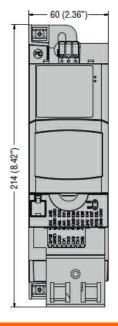


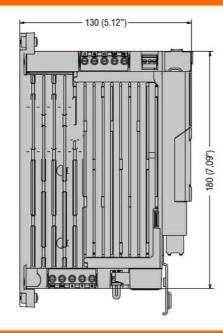
FREQUENZUMRICHTER 3 PHASEN0,75KW BEI 400V MIT FILTER UND RS485

Protections			Overcurrent Output short circuit and earth/ground leakage Overvoltage Undervoltage Phase loss Motor heat overload (i2t) Overspeed Speed reverse
Special funct.			Multi-pump PID control (1 main pump frequency regulated + 2 auxiliary pumps activated in direct mode in case of necessity)
Input and Output			
Number of digital input		Nr.	5
Digital input type			Selectable PNP or NPN logic
Number of digital output		Nr.	2
Digital output arrangement			1 relay output with changeover contact (C/O- SPDT) + 1 digital output
Output contacts ratings			Relay output: 3A 250VAC Digital output: 100mA max 30VDC
Number of analog input		Nr.	2
Analog input type			Configurable 0/210VDC, -10+10VDC, 05VDC, 0/4 20mA
Number of analog output		Nr.	
Analog output type			configurable as 010VDC, 0 5VDC, 2 10VDC, 0/4 20mA
Ambient conditions			
Temperature Operating temperature	min max	°C °C	-10 +55

FREQUENZUMRICHTER 3 PHASEN0,75KW BEI 400V MIT FILTER UND RS485

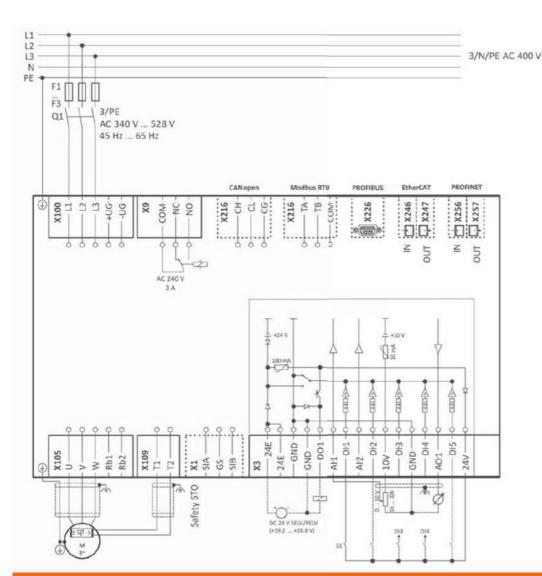
	current derating		switching frequency 2 or 4kHz: 2.5%/°C over 45°C switching frequency 8 or 16kHz: 2.5%/°C over 40°C
Storage temperature			
	min	°C	-25
	max	°C	+60
Relative humidity		%	595% (with no condensing)
Max altitude		m	4000m (over 1000m derate the rated current by 5%/1000m)
Maximum Pollution degree			2
Overvoltage category			III up to 2000m altitude (II above 2000m)
Housing			
Installation position			Vertical
IP degree of protection			IP20
Dimensions (W x H x D)		mm	60 x 214 x 130
Weight		Kg	1.1
Dimensions			





Wiring diagrams





Certifications and compliance

Compliance

CSA 22.2 n°274 EN 61800-5-1

UL61800-5-1

Certificates

CSA

cULus

EAC

RCM

ETIM classification

ETIM 8.0

EC001857 -Frequency

converter =< 1 kV