

Dimensions	34	-	7
Remote control and monitoring GSM modem via SMS	34	-	6
Antennas	34	-	5
	04		0



Page 34-4

GATEWAYS

- Data loggers RS485 serial communication port
- 1 or 2 Ethernet ports Connection to Wi-Fi access point
- 4G (LTE) mobile connections
 GNSS (GPS) support.





Page 34-5

CONVERTER

- RS485-Ethernet converter
- Modbus RTU-TCP protocol conversion.



ANTENNAS

- Antenna for 4G networks
- Antenna for GNSS receivers
- Antenna for Wi-Fi networksSMA male connectors.





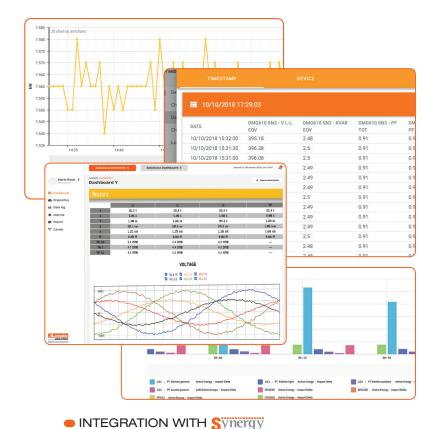
EXCGLB... GATEWAY DATA LOGGERS

The EXCGLB... is a combined gateway and data logger and is key to the construction of modern, functional and efficient monitoring systems. The device logs data from LOVATO Electric devices or ambient sensors running compatible protocols and monitors all kinds of energy vector (water, air, gas, electricity or steam). Logged data can be consulted via the built-in web server and transmitted either to LOVATO Electric's **Synergy** supervision software or to remote servers in suitable formats for further processing.



WEB SERVER INTEGRATION

- The EXCGLB... is equipped with a built-in web server that lets you:
- consult and download collected data
- · view time-referenced charts and tables for historic analyses
- define what categories of collected data must be sent automatically to the Synergy supervision software or other destinations.





THIRD PARTY COMPATIBILITY

- Regular transfer of data to third party software in encrypted mode in XML via http/https or CSV files via sftp/ftp
- mgtt live data transfer
- Third party Modbus devices support.

FUNCTIONAL CHARACTERISTICS

- Connection to field devices via RS485 and/or Ethernet
- Internet connection via cabled network, Wi-Fi or 4G modem
- · Geolocation via GNSS (GPS)
- Communication with remote servers via http, https, ftp and sftp protocols: neither static public IP addresses nor specific TCP ports are needed
- Regular transfer of data to Synergy supervision software in encrypted mode in XML files via http/https or CSV files via sftp/ftp

The **Synergy** energy supervision system is the result of LOVATO Electric's extensive experience in four different but synergic areas: hardware devices,

• automatic access to data loggers, synoptic pages and graphics in a standard

transmitted data can be processed freely and displayed graphically on web

Connecting the EXCGLB... to LOVATO Electric's Synergy monitoring

• mqtt live data transfer to **Synergy**

monitoring software, technical assistance and training.

configuration that does not require any user intervention

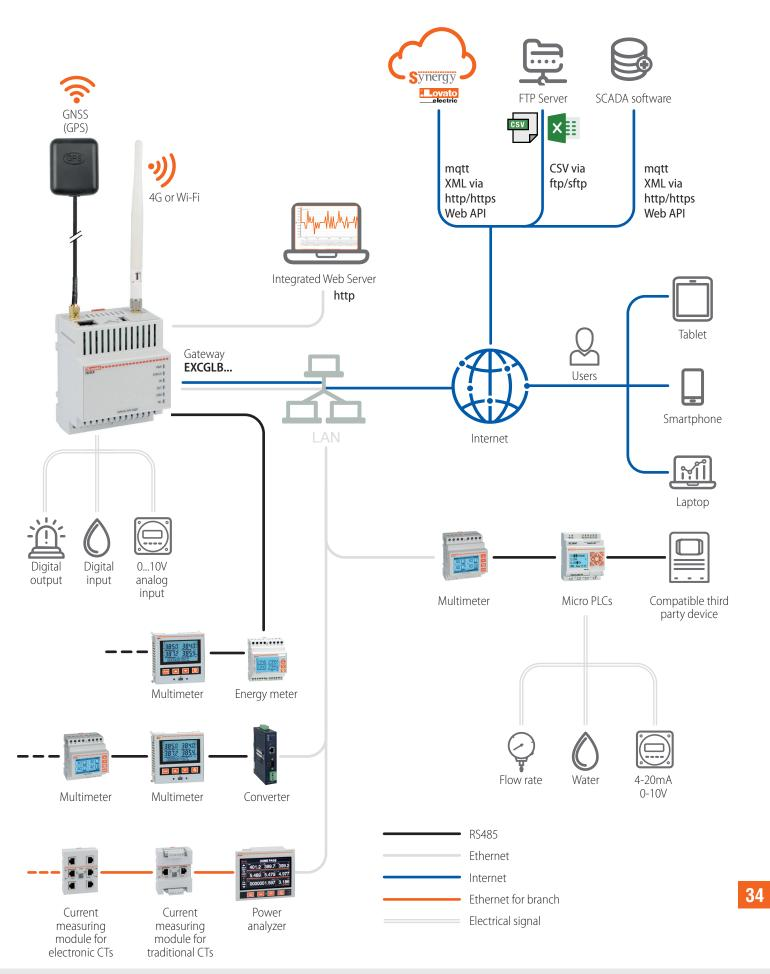
pages that can be customised to meet specific customer needs

guaranteed data security even in the event of internet instability.

services delivers the following advantages:

- Data and report export via web servers in Excel or CSV format
- Plug and play: auto-recognition of compatible devices connected via the Ethernet or serial channel
- Automatic data bank creation based on a set of typical measurements.

NETWORK TYPE



Gateway data loggers



Ur	raer coae	Description	per pkg	VVI
			n°	[kg]
E)	(CGLB01	Gateway data logger, 1 RS485 port, 1 Ethernet port, Wi-Fi connection	1	0.190
E)	(CGLB02	Gateway data logger, 1 RS485 port, 1 Ethernet port, LTE connection, GNSS (GPS)	1	0.190
E)	KCGLB03	Gateway data logger, 1 RS485 port, 2 Ethernet ports, 4G (LTE) connection	1	0.190

Ot/ 14/t

EXCGLB...

Available versions

Communication	EXCGLB01	EXCGLB02	EXCGLB03
RS485 port	• (Modbus RTU master)	• (Modbus RTU master)	• (Modbus RTU master)
Ethernet port	1	1	2 (independent networks)
Wi-Fi connection	•	-	-
4G mobile connection (built-in)	-	(MicroSim)	(MicroSim)
GNSS (GPS) function	-	•	-
Digital/Analog input, digital output	1 digital input 1 analog input 010V 1 digital output @24VDC	1 digital input 1 analog input 010V 1 digital output @24VDC	1 digital input 1 analog input 010V 1 digital output @24VDC
Network protocols and services	MQTT http/https VPN client Modbus TCP master (device side) FTP	MQTT http/https VPN client Modbus TCP master (device side) FTP	MQTT http/https VPN client Modbus TCP master (device side) FTP

Orden ande Deseriation

Typical applications

	EXCGLB01	EXCGLB02	EXCGLB03
Metering instruments (power analyzer, energy meter)	•	-	•
Power factor controllers	•	-	-
Power factor controllers (with advanced analysis requirements)	-	-	•
Soft starters	•	•	-
Variable speed drives	•	•	-
Micro PLCs	•	•	-
Automatic transfer switch controllers	•	-	-
Engine and generator controllers	-	•	-

General characteristics EXCGLB...

The EXCGLB... gateway data loggers have been designed to concentrate field data and make them available for consultation via a local web interface or remote software. They are suitable for use in monitoring simple systems such as pumps driven by soft starters, machines equipped with motors with variable speed drives or microPLCs, power factor correction systems, or for the supervision of complex systems such as shopping centers or industries. With the version equipped with GPS it is also possible to geolocate machines, such as rental generators.


Communication with the devices in the field takes place via RS485 serial port or Ethernet, while the connection to the data collection software can be via the integrated Ethernet ports or via the 4G (LTE) mobile network.

Operational characteristics

- Power supply: 12...24VDC
- RS485 serial port: TR A B GND
- Ethernet port (1 or 2, independent)
- _ 1 digital input
- _ 1 analog input 0...10
- 1 static NO output
- 4G antenna connector
- GPS antenna connector
- LED: power, device status, data, input status, output status, wireless communication
- status, wireless communication Native integration with Synergy and Synergy Third party software support Third-party device support Data storage in flash memory Operating temperature: -20...+60°C
- _ _
- _
- Modular DIN 43880 housing (4 modules)
 IEC degree of protection: IP20.

Compliance


Compliance with standards: EN/BS 60950-1.




EXCGLB01



EXCGLB02



EXCGLB03



34-4

Dimensions page 34-7



Gateway



Order code	Description	Qty per pkg	Wt
		n°	[kg]
EXCM4G01	4G Gateway with RS485 and Ethernet port, Modbus RTU/TCP protocol	1	0.300

Order code

EXCCON02

new

Description

RS485/Ethernet converter,

9...48VDC, with Modbus RTU/TCP

protocol conversion functionality

EXCM4G01 general characteristics

- The EXCM4601 general characteristics The EXCM4601 gateway can interface "Slave" devices connected in a RS485 with a "Master" using a 4G network Connection to TCP server through 4G or 2G network _
- Operating mode either as transparent or Modbus-RTU/TCP
- protocol conversion from serial side to mobile network Settable parameters: TCP server IP and remote port, network operator apn (with username and password), SIM card pin (with enabling), connection time-out, serial parameters (baud rate from 1,200 bps to 115,200 bps, stop bit, character length, parity)
- Programming via built-in web server
- _ 1 Ethernet port 10/100Mbps
- 1 RS485 port
- Supply 9...36VDC _ _
- Operating temperature -40...75°C.

Compliance

Qty Wt

per

pkg

n°

1

[kg]

0.400

Compliance with standards: EN/BS 60950-1.

Converter



EXCCON02

Antennas



Order code	Description	Qty per pkg	Wt
		n°	[kg]
CX05	4G (LTE) antenna 698-960MHz/1710-2700MHz	1	0.030
CX06	GNSS (GPS, BeiDou/COMPASS) antenna 1575.42MHz/1561.098 MHz	1	0.150
CX07	Wi-Fi antenna 2.4-2.5GHz/4.9-5.825GHz	1	0.010

Compatibility of antennas with LOVATO Electric products

compatibility of antennas with EOVATO Electric products						
	GATEW	GATEWAY				
TIP0	EXCGLB01	EXCGLB02	EXCGLB03	EXCM4G01		
CX05		•	•	•		
CX06		•				
CX07	•					

General characteristics EXCCON02 EXCCON02 converter lets the "Slaves" devices connected to an RS485 network be interfaced with a "Master" equipped of

- Ethernet ports:
- Modbus RTU/TCP protocol conversion
- Programming via web interface
- Power supply excluded.

Compliance

Compliant with standards: IEC/EN/BS 55032, IEC/EN/BS 55024, IEC/EN/BS 55035.

General characteristics CX05

Omnidirectional antenna for use with 4G (LTE) networks in the 698-960MHz/1710-2700MHz frequency bands. SMA male plug directly connected to the antenna connector.

CX06

Active antenna for GNSS receivers (GPS, BeiDou/COMPASS) in the 1575.42MHz \pm 3MHz and 1561.098 MHz \pm 5MHz bands.

SMA male plug connected to the receiver via a 3m cable. IP65 protection rating. Fixing via magnetic base.

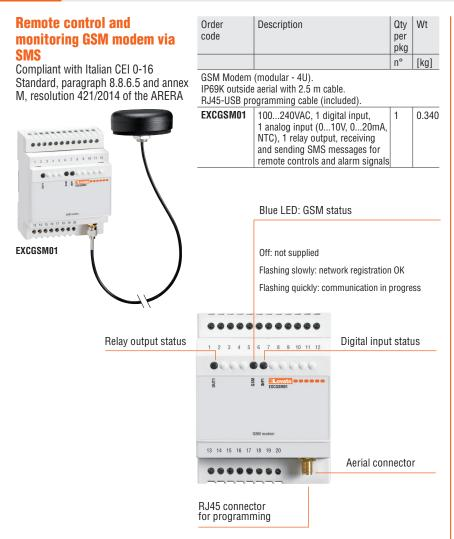
CX07 Omnidirectional antenna for use with 2.4GHz and 5GHz Wi-Fi networks in the 2.4-2.5GHz/4.9-5.825GHz frequency bands. SMA male plug directly connected to the antenna connector.



CX07





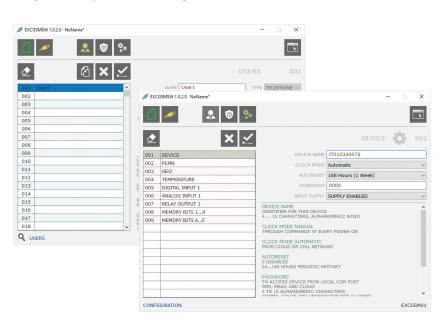


Software

To configure the EXCGSM01 modem (using the RJ45-USB programming cable included), the EXCGSMSW software must be used. This can be downloaded for free from the www.LovatoElectric.com website. The software allows you to set:

- The users enabled to exchange messages with the modem
- The identifier of the modem, for example the active customer code (POD) in CEI 0-16 applications
- The functions assigned to the digital output and input and to analog input
- The texts of the SMS associated with the commands

The logic of the actions taken following the SMS arrival, change of input status, alarm situations. Configuration is also possible off-line, creating a file to transfer to the modem at another time.



Application requirements

With EXCGSM01 it is possible to remotely operate a relay output and obtain information on the system by sending programmable SMS. Using the configuration software (available for download free of charge from www.lovatoelectric.com) the user can control the relay output and both the digital and analog inputs.

The logic is based on events (for example, the activation of the digital input or the arrival of an SMS with specific text), to which the user can decide specific actions (reply either by SMS or voice message, or by switching the relay output).

The analog input can be connected to detectors of physical measures like pressure, fluid tank level or temperature to allow remote reading of values or sending text messages via SMS or alarms.

The EXCGSM01 modem interfaces with the cellular network to regularly update its internal clock and dawn/dusk settings, so that it can manage time-scheduled events properly.

Information can be retrieved from phone network cells relative to the position of the modem (reading position information and sending alarms via SMS).

- Applications:
- Detection of boiler temperature thresholds
- Fluid tank level alarms
- Time and date based load management
- Remote lighting and air conditioning system control Detection of moving of rental equipment.

Use with CEI 0-16

The CEI 0-16 standard in paragraph 8.8.6.5 and in attachment M prescribes that the electricity production plants powered by wind or solar photovoltaic sources with power greater than or equal to 100kW, connected or to be connected to medium voltage grids, are equipped with GSM modem.

Thanks to this modem it is possible to manage the disconnection of the generation through the messages sent by the energy distributor.

Functional characteristics

- Connection to the GSM network for sending and receiving SMS messages
- Programmable message texts
- Command output piloted by SMS or internal logic, for example to send the remote disconnection command to the interface switch CEI 0 - 16
- Programmable digital input, for example to detect the status of the Interface switch (IS) and sending of successful IS opening and closing SMSs
- POD management (active user code)
- Management of the list of caller IDs (CLI) up to 5000 callers enabled
- Detection of mobile network coverage
 - Full compatibility with medium-voltage IP LOVATO Electric PMVF30: no software/hardware updates or programming required
 - Compatibility with third-party IPs where the remote disconnection signal is transmitted via digital input (dry contact) For additional information contact our Technical support
 - Tel. + 39 035 4282422; E-mail: service@LovatoElectric.com

Operational characteristics

- MODEM
 - 35mm DIN (IEC/EN/BS 60715) rail fixing
 - 4 modules

- 1 self-supplied digital input 1 analog input 0...10V, 0...20mA, NTC
- Housing for 3V and 1.8V SIM card SIM PIN management
- Temperature sensor _
- Update time, sunrise and sunset via GSM network _
 - Position update via GSM Certified according to FCC rules, part 15B
- _
- Operating temperature: -20...+60°C Protection rating: IP40 on front; IP20 on terminals. _

AERIAL

- Quad band 850/900/1800/1900MHz
- Degree of protection: outside IP69K
 - 2.5m cable
- Fixing via M10 hole:
- with adhesive seal
- · with threaded pin and nut.

Compliance

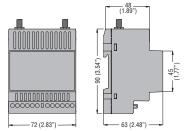
Compliant with standards: EN/BS 62368, EN/BS 62311.



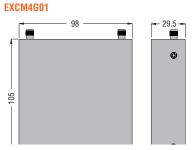
- Supply: 100...240VAC Consumption: 5VAC
- 1 digital output 3A 250VAC

Dimensioni [mm (in)]

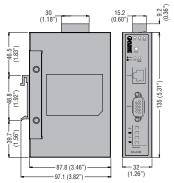
GATEWAY DATA LOGGERS **EXCGLB**...



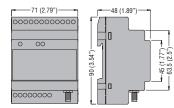
GATEWAY



CONVERTER EXCCON02



REMOTE CONTROL AND MONITORING GSM MODEM VIA SMS EXCGSM01



34-7

