electric RELÉ DE TIEMPO EN RETARDO. VERSIÓN MULTIESCALA Y MONOVOLTAJE, ENCHUFABLE Y EMPOTRABLE 48X48MM, 24VAC/DC **ENERGY AND AUTOMATION**



Product designation Immediate (LaRTPE) Ceneral characteristics Learner Description Image: Company of the production o					THE WOOD
Description Section	Product designation				Time relay
Description Secription S	Product type designate	tion			•
Description Section	General characteristic	CS CONTRACTOR CONTRACT			
Description					On delay time
Function	Description				
Function Supply circuit Supply cir	2 000p.i.o				
Supply circuit Rated auxiliary supply voltage Us	-				
Rated auxiliary supply voltage Us					On delay
Rated frequency		. Bo I I .			04)/40/D0
Operating voltage range 0.851.1 Us Maximum power consumption / dissipation W 6VA Immunity time for microbreakings ms ≤40 Timing circuit W 6.0.5s10min Setting accuracy % ±5 Repeat accuracy % ±0.5 Influence of voltage variation % ±0.5 Resetting time During timing Elapsed time ms ≥100 Relay outputs Nr. 2 Relay outputs Nr. 2 Contact arrangement Nr. 2 Contact arrangement VAC 250 Elapsed time ms ≥100 Contact arrangement VAC 2 Contact arrangement VAC 250 Electrical arrangement VAC 250 Electrical arrangement VAC 250 IEC Conventional free air thermal current Ith A 5 UL/CSA and IEC/EN 60947-5-1 designation B3300 Insulation (input-output) Rated insulation voltage U V		/ voitage Us			
Maximum power consumption / dissipation W 6VA Immunity time for microbreakings ms ≤40 Timing circuit Timing circuit Timing circuit Timing circuit Timing circuit Time setting range 0.05s10min Setting accuracy % ±5 Repeat accuracy % ±0.5 Influence of voltage variation ms ≥100 Resetting time During timing Elapsed time ms ≥100 Relay outputs Number of relays Nr. 2 Contact arrangement Contact arrangement Nr. 2 Contact arrangement Nr. 2 2 delayed C/O or 1 instananeous C/O + 1 delayed				HZ	
Immunity time for microbreakings				107	
Timing circuit Time setting range 0.05s10min Setting accuracy % ±5 Repeat accuracy % ±0.5 Influence of voltage variation % ±0.5 Resetting time During timing Elapsed time ms ≥100 Relay outputs Nr. 2 2 Relay outputs Nr. 2 2 delayed C/O or 1 instananeous C/O + 1 delayed c/O or 1 delayed c		·			
Time setting range 0.05s10min Setting accuracy % ±5 February 5 ± 5 February 5 ± 5 ± 5 ± 5 ± 5 February 5 ± 5 ± 5 ± 5 ± 5 ± 5 ± 5 ± 5 ± 5 ± 5	•	robreakings		ms	≤40
Setting accuracy % ±5 Repeat accuracy % ±0.5 Influence of voltage variation % ±0.5 Resetting time During timing Elapsed time ms ≥100 Relay outputs Nr. ≥2 Number of relays Nr. 2 Contact arrangement Nr. 2 Contact arrangement VAC 250 IEC Conventional free air thermal current Ith A 5 UL/CSA and IEC/EN 60947-5-1 designation B300 B300 Insulation (input-output) B300 B300 Rated insulation voltage Ui V 250 Power frequency withstand voltage kV 2 Operations V 250 Mechanical life (with rated load) cycles 30000000 Ambient conditions Temperature min °C -10 max °C +60 Storage temperature min °C -30 max °C +60	-				0.05 40 :
Repeat accuracy % ±0.5 Influence of voltage variation % ±0.5 Resetting time During timing Elapsed time ms ≥100 Relay outputs Nr. ≥ Number of relays Nr. ≥ Contact arrangement Nr. ≥ Contact arrangement VAC ≥ 0 Contact arrangement VAC ≥ 0 Maximum switching voltage VAC ≥ 50 IEC Conventional free air thermal current Ith A 5 UL/CSA and IEC/EN 60947-5-1 designation B300 Insulation (input-output) B300 Rated insulation voltage Ui V 250 Power frequency withstand voltage kV 2 Operations V 250 Mechanical life cycles 30000000 Electrical life (with rated load) cycles 100000 Ambient conditions min °C -10 Temperature min °C -60 Storage temperature min <					
Influence of voltage variation % ±0.5 Resetting time During timing Elapsed time ms ≥100 Relay outputs Nr. 2 Number of relays Nr. 2 Contact arrangement VAC 2 delayed C/O or 1 instananeous C/O + 1 delayed C/O or 2 to 3 to 2 to 3 to 3					
Resetting time					
During timing Elapsed time		ariation		%	±0.5
Elapsed time ms ≥65 Relay outputs Nr. 2 Number of relays Nr. 2 Contact arrangement "N." 2 Contact arrangement "N." 2 Contact arrangement "N." 2 Maximum switching voltage VAC 250 IEC Conventional free air thermal current Ith A 5 UL/CSA and IEC/EN 60947-5-1 designation B300 Insulation (input-output) Rated insulation voltage Ui V 250 Power frequency withstand voltage kV 2 Operations kV 2 Mechanical life cycles 30000000 Electrical life (with rated load) cycles 100000 Ambient conditions Temperature min °C -10 max °C +60 Storage temperature min °C -30 max °C +80	Resetting time		D. A. Barta		> 400
Relay outputs Nr. 2 Contact arrangement 2 delayed C/O or 1 instananeous C/O + 1 delayed C/O or 1 instananeous C/O + 1 delayed C/O or 200 C/O 1 instananeous C/O + 1 delayed C/O or 1 instananeous C/O + 1 delayed C/O Maximum switching voltage VAC 250 IEC Conventional free air thermal current Ith A 5 UL/CSA and IEC/EN 60947-5-1 designation B300 Insulation (input-output) W Rated insulation voltage Ui V 250 Power frequency withstand voltage kV 2 Operations W 2 Mechanical life cycles 30000000 Electrical life (with rated load) cycles 100000 Ambient conditions Temperature min °C -10 -10 Storage temperature min °C -40 -60 Storage temperature min °C -30 -30 min °C -40 -30 -30 max °C -40 -40 -40					
Number of relays Nr. 2 Contact arrangement 2 delayed C/O or 1 instananeous C/O + 1 delayed C/O +	Delevious		Elapsed time	e ms	≥65
Contact arrangement Contact arrangement Contact arrangement Contact arrangement Contact arrangement Contact arrangement Each of a contact arrangement Maximum switching voltage VAC 250 EC Conventional free air thermal current lth A 5 UL/CSA and IEC/EN 60947-5-1 designation Insulation (input-output) Rated insulation voltage Ui V 250 Power frequency withstand voltage kV 2 Operations Mechanical life cycles 30000000 Electrical life (with rated load) cycles 100000 Ambient conditions Temperature Operating temperature Storage temperature min °C -10 max °C +60 Storage temperature min °C -30 max °C +80				Nie	2
Contact arrangement 1 instananeous C/O + 1 delayed C/O Maximum switching voltage VAC 250 IEC Conventional free air thermal current Ith A 5 UL/CSA and IEC/EN 60947-5-1 designation B300 Insulation (input-output) V 250 Power frequency withstand voltage Ui V 250 Power frequency withstand voltage kV 2 Operations V 20 Mechanical life cycles 30000000 Electrical life (with rated load) cycles 100000 Ambient conditions Temperature min °C -10 max °C +60 Storage temperature Storage temperature min °C -30 max °C +60	Number of relays			INI.	
Contact arrangement C/O + 1 delayed C/O Maximum switching voltage VAC 250 IEC Conventional free air thermal current Ith A 5 UL/CSA and IEC/EN 60947-5-1 designation B300 Insulation (input-output) V 250 Power frequency withstand voltage kV 2 Operations V 250 Mechanical life cycles 30000000 Electrical life (with rated load) cycles 100000 Ambient conditions Temperature min °C -10 max °C +60 Storage temperature min °C -30 max °C +80					•
Maximum switching voltage VAC 250 IEC Conventional free air thermal current Ith	Contact arrangement				
Maximum switching voltage VAC 250 IEC Conventional free air thermal current lth A 5 UL/CSA and IEC/EN 60947-5-1 designation B300 Insulation (input-output) Rated insulation voltage Ui V 250 Power frequency withstand voltage kV 2 Operations Wechanical life cycles 30000000 Electrical life (with rated load) cycles 100000 Ambient conditions Temperature Operating temperature min °C -10 max °C +60 Storage temperature min °C -30 max °C +80					
EC Conventional free air thermal current Ith	Maximum switching voltage			VAC	
Rated insulation voltage Ui		-		Α	5
Rated insulation voltage Ui					B300
Power frequency withstand voltage RV 2 Operations Mechanical life cycles 30000000 Electrical life (with rated load) cycles 100000 Ambient conditions Temperature Operating temperature min °C -10 max °C +60 Storage temperature min °C -30 max °C +80					
Operations Mechanical life cycles 30000000 Electrical life (with rated load) cycles 100000 Ambient conditions Temperature Operating temperature min °C -10 max °C +60 Storage temperature min °C -30 max °C +80				V	250
Operations Mechanical life cycles 30000000 Electrical life (with rated load) cycles 100000 Ambient conditions Temperature Min °C -10 max °C +60 Storage temperature min °C -30 max °C +80				kV	2
Electrical life (with rated load) Ambient conditions Temperature Operating temperature min °C -10 max °C +60 Storage temperature min °C -30 max °C +80		· ·			
Electrical life (with rated load) Ambient conditions Temperature Operating temperature min °C -10 max °C +60 Storage temperature min °C -30 max °C +80	Mechanical life			cycles	30000000
Operating temperature	Electrical life (with rate	ed load)		cycles	100000
Operating temperature min °C -10 max °C +60 Storage temperature min °C -30 max °C +80					
min °C -10 max °C +60 Storage temperature min °C -30 max °C +80	Temperature				
Storage temperature max °C +60 min °C -30 max °C +80		Operating temperature			
Storage temperature min °C -30 max °C +80			mir	°C	-10
min °C -30 max °C +80			max	°C	+60
max °C +80		Storage temperature			
			mir		-30
Housing			max	(°C	+80
	Housing				

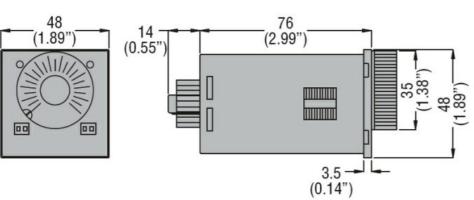


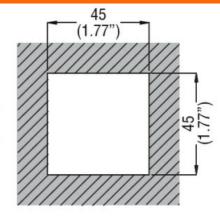
electric RELÉ DE TIEMPO EN RETARDO. VERSIÓN MULTIESCALA Y MONOVOLTAJE, ENCHUFABLE Y EMPOTRABLE 48X48MM, 24VAC/DC

ENERGY AND AUTOMATION

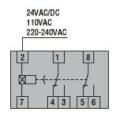
Material		Self-extinguishing polyamide
Mounting		Plug-in housing with 8-pin socket
Degree of protection		IP40 on front, IP20 terminals
Dimensions (W x H x D)	mm	48 x 48 x 90
Weight	g	124


Dimensions





Wiring diagrams





Certifications and compliance

Compliance

CSA C22.2 n°14 IEC/EN 61812-1

UL508

Certificates

cURus

EAC

ETIM classification

ETIM 8.0

EC001439 -Timer relay