



		A 10
		Single-phase
Product designation		energy meters
Product type designation		DMED111MID
Туре		single-phase
DIN rail module number		1
Auxiliary supply Us		
Operational frequency		
min	Hz	50
Power consumption		
Max	VA	7
Power dissipation Max	W	0.45
Measuring voltage inputs		
Rated voltage (Ue)		
phase-neutral	VAC	230
Operating voltage range		
phase-neutral	VAC	184264
Connection method		Direct
Current		
IEC maximum (Imax)	Α	40
IEC minimum (Imin)	Α	0.25
IEC rated (Iref-lb)	Α	5
IEC start (Ist)	mΑ	20
Transition (Itr)	Α	0.5
Accuracy		
Active energy		Class B (EN 50470-3)
Reactive energy		Class 2 (IEC/EN 62053-23)
RS485 serial interface		,
Baud rate	bps	Programmable
Dadu Tale	phs	120038400
Insulations		
Rated insulation voltage Ui IEC/EN	V	250
Rated impulse withstand voltage Uimp	kV	6
Operating frequency withstand voltage	kV	4
Mechanical features		
Housing type		Polyamide
Terminals type		Fixed
Conductor cross section		
min	mm²	1.5
Max	mm²	10
min	AWG	16
Max	AWG	6
Tightening torque (Max)		_
	Nm	1.5

lbin

14



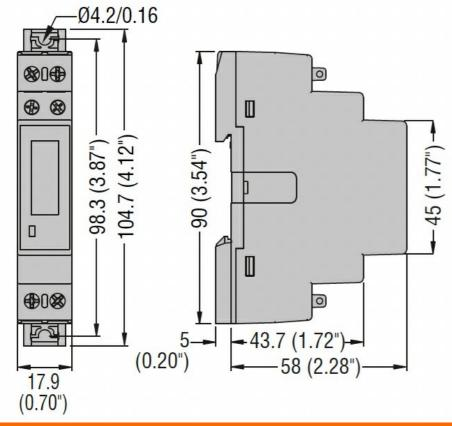


**ENERGY AND AUTOMATION** 

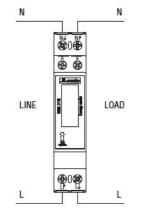
Fixing	
Weight	g
Ambient conditions	
Temperature	

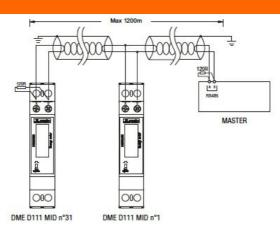
Fixing				Din rail
Weight			g	90
Ambient conditions				
Temperature				
	Operating temperature			
		min	°C	-25
		max	°C	+55
	Storage temperature			
		min	°C	-25
		max	°C	+70
Relative humidity			%	<80
Maximum Pollution	degree			2
Mechanical environn	nent			Class M1
Magnetic environme	nt			Class E2

**Dimensions** 



## Wiring diagrams









## COMPTEURS D'ÉNERGIE MID 220-240VAC 40A DIRECTE 1U, INTERFACE RS485

Certifications and co	mpliance	
Compliance		
	EN50470-1	
	EN50470-3	
	TR 50579	
Certificates		
	MID (modulo B + D)	
	RCM	
ETIM classification		
ETIM 8.0		EC001506 - Kilowatt-hour meter