

## EARTH LEAKAGE RELAY WITH 2 OPERATIN THRESHOLDS, FLUSH-MOUNT. EXTERNAL CT. FAIL SAFE. FLAG INDICATOR, 110VAC/DC-240VAC-415VAC



Product designation	Earth leakage relays			
Product type designat		R3D		
General characteristic	es e			Flush mount with transparent
Description				cover, 2 operating thresholds
N° of operating thresh	nold			2
Control circut				
Toroidal transformer				External
Adjustments				
,	Tripping set-point (I∆n)			
	11 3 1 ( )	(x0.1)	Α	0.0250.25
		(x1)	Α	0.252.5
		(x10)	Α	2.525
		(external multiplier)	Α	25250
	Prealarm set-point	(* ** ** ** ** ** ** ** ** ** ** ** ** *		
			l∆n	70%l∆n (fixed)
	Tripping delay time			- ( )
	11 3 3 3 3 7 3	(tx1)	s	0.020.5
		(tx10)	s	0.25
Selection of multiplier for l∆n and t		,		By dip switches
'				Automatic by
				remote contact
Depatting				closing. Manual
Resetting				by button on front
				or remote contact
				closing
Test Button				Yes
Shunt circuit control				No
Auxiliary supply				
				110125/220
Auxiliary rated supply	voltage Us			240/380
				415VAC
_				110125VAC or
Operational limits				220240VAC or
				380415VAC
Output contacts				2
Rated frequency			Hz	5060
Power consumption M	1ax		VA	4.5
Relay outputs				
				Configurable
Relay state				normally de-
. ioia, oidio				energised or
				energised

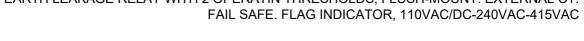
**ENERGY AND AUTOMATION** 

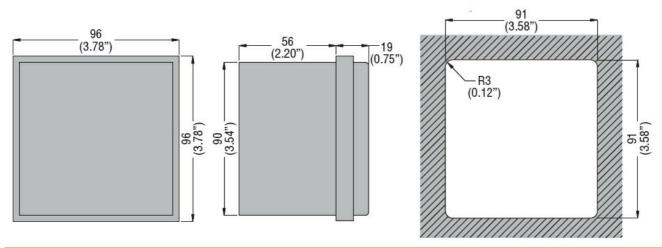
# EARTH LEAKAGE RELAY WITH 2 OPERATIN THRESHOLDS, FLUSH-MOUNT. EXTERNAL CT. FAIL SAFE. FLAG INDICATOR, 110VAC/DC-240VAC-415VAC

Contact arrangement	t			2 changeover SPDT each (configurable: 2 trip or 1 trip and 1 alarm)
Rated contact capac	ity IEC Ith			5A - 250VAC
Insulations				
Power frequency with	nstand voltage		kV	2.5kV for 60s
Indications				
Auxiliary voltage avai				Green LED
Relay tripping (TRIP)				Red LED
Trip prealarm (ALAR				Red LED
Mechanical (TRIP MI	EMORY)			Flag indicator
Connections				
Terminals type				Fixed
Tightening torque for	terminals			
		max	Nm	0.5
		max	Ibin	4.5
Conductor section				
	AWG/Kcmil			
		min		24
		max		12
	IEC			
		min	mm²	0.2
0 "		max	mm²	2.5
Operations				5000000
Mechanical life			cycles	50000000
Electrical life			cycles	300000
Ambient conditions				
Temperature				
	Operating temperature	•	00	40
		min	°C	-10
	01	max	°C	+60
	Storage temperature		۰.	00
		min	°C	-20
Deletive by midity		max		+80 ≤90%
Relative humidity			%	≤90%
Housing				Self-extinguishing
Material				polycarbonate
Mounting				Flush mount
<u>,</u>				IP40 with
Degree of protection	1			protecting cover,
J				IP20 terminals
Dimensions (W x H x D)			mm	96x96x75
Weight			g	405

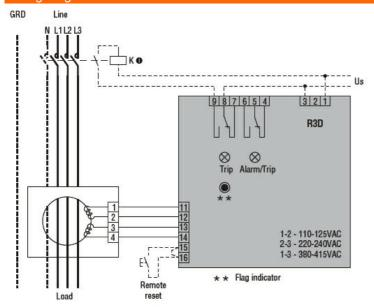
**ENERGY AND AUTOMATION** 

### EARTH LEAKAGE RELAY WITH 2 OPERATIN THRESHOLDS, FLUSH-MOUNT. EXTERNAL CT.





### Wiring diagrams



### Certifications and compliance

Compliant with standards

IEC/EN 60947-2

Certificates

EAC

ETIM classification

**ETIM 8.0** 

EC001445 -Residual current monitoring relay